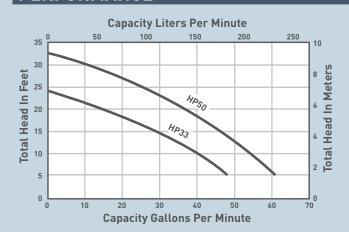
# HYDROMATIC® HP33/HP50 SUMP PUMPS

### **APPLICATIONS**

Basement sumps, dewatering, light effluent, water transfer

SPECIFICATIONS					
Capacities	HP33	48 GPM (182 LPM)			
	HP50	62 GPM (235 LPM)			
Shut-off Head	up to 32' (9.8 m)				
Operation	On: 9" (229 mm) Off: 4" (102 mm)				
Operation	Automatic				
Solids Handling	1/2" (12.7 mm)				
Liquids Handling	Drainage effluent				
Continuous Liquid Temp	130°F (54°C)				
Motor Electrical Data	1/3 HP, 9.8A; 1/2 HP, 12A;				
	shaded pole with the protection, 115V, 10				
Acceptable pH Range	6-9				
Shaft Seal	Carbon and cerami	С			
Housing/Volute	Heavy cast iron				
Volute Base	Fiberglass reinforce	ed polypropylene			
Impeller	Fiberglass-reinforc threaded brass inse				
Exterior Hardware	Stainless steel				
Power Cord	10' (3 m), 16/3, SJT	W-A, SJTW			
Discharge, NPT	1-1/2" (50.8 mm)				
Min. Sump Diameter	10" (25.4 cm)				

# PERFORMANCE



# PENTAIR

# INTRODUCING THE DYNAMIC DUO, EXCLUSIVELY FROM HYDROMATIC.

The HYDROMATIC® HP33 and HP50 are rugged cast iron sump pumps featuring a vortex impeller that provides solids-handling capability up to 1/2". Product is available in 1/3 HP and 1/2 HP, 115 Volt single phase 60 Hz. Pump discharge is 1-1/2" NPT. 2-pole float switch for minimum 10" diameter sumps.

- Ball Bearing Construction
- Adjustable Switch Setting
- High Performance
- Cast Iron Construction
- 10' Power Cord

## **FEATURES**

#### **EASY FIT**

• 2-pole switch design allows for operation in sump diameters of 10" or more

#### **RELIABLE AND TOUGH**

 Rugged, oil-cooled motor provides continuous bearing lubrication and maximizes heat dissipation

#### **EXTENDED SERVICE**

• Lubricated ball bearings and shaft seal for longer service life

#### **ELIMINATES FAILURES**

 Shaded pole motor eliminates failure-prone switches and relays

#### MOTOR PROTECTION

• Long-life carbon/ceramic seal protects motor against water leakage

### THERMAL OVERLOAD

 Heat sensor overload protection with automatic reset when motor cools to safe operating temperature

#### **NO DRILLING REQUIRED**

 Anti-airlock hole in base reduces added labor

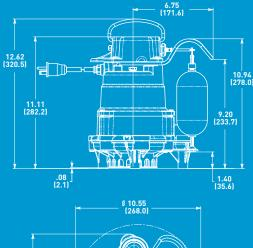
#### **EASY SERVICEABILITY**

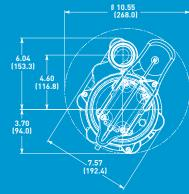
 Pump, intake screen, volute base, switch and power cord are serviceable

# ORDERING INFORMATION

Catalog Number	HP	Volts	Phase/Cycles	Amps	Discharge Size	Switch Type	Cord Length	Approx. Wt. Lbs.
HP33	1/3	115	1/60	9.8	1-1/2"	2-pole	10'	27
HP50	1/2	115	1/60	12	1-1/2"	2-pole	10'	27







For more information about HYDROMATIC Plumbing Products contact your local HYDROMATIC Distributor, or our facilities in Delavan, WI and Canada.

293 WRIGHT STREET
DELAVAN, WI 53115
PH: 888-957-8677
ORDERS FAX: 800-426-9446

269 TRILLIUM DRIVE, KITCHENER ONTARIO, CANADA N2G 4W5 PH: 519-896-2163 ORDERS FAX: 519-896-6337

WWW.HYDROMATIC.COM

Because we are continuously improving our products and services, Pentair reserves the right to change specifications without prior notice